

HIGH PRESSURE CLEANERS

## 3V5LO3

### **RANGE**





#### **SNAP SHOT**

Type: 1 Cyl | Petrol

Drive: Direct

Output: Cold Water

Weekly Usage: Weekly

POWERED by
HONDA





# A decisive step into the future packed with innovation.



# 

The Jetwave® Raptor range revolutionises the petrol driven direct drive high pressure water cleaner. Australian engineered and assembled with innovative features; it provides the weekly user with a powerful, safe and easy to use unit that encompasses CNC presicion smart design. This is the NEW Raptor family from Jetwave®.

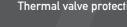
#### **HERO INNOVATIONS**











15m double steel braided

Genuine HONDA Australia

Jetwave Safety System (JSS™)

Professional accessories

#### MAIN FEATURES FIELDS OF APPLICATION

Construction Tradesmer

Farming & Agriculture

Household and Path Cleaning

**Council Applications** 

Concrete and Landscaping

Painting Contractors







LINE UP FIELDS OF APPLICATION

## **Z**∧PIOZ<sup>™</sup>JNR



**PETROL** 3000 PSI • 11 L/PM

WEEKLY USAGE







**PETROL** 4060 PSI • 15 L/PM



#### **CLEANING CONTRACTORS**





#### DOMESTIC CLEANING





#### AGRICULTURAL EQUIPMENT GOVERNMENT AND COUNCIL









WEEKLY USAGE

WHERE AND WHY







Residential



Homeowners will see investment with your professional specialised machinery. Add a specialist service and contribute to your businesses improved charge out rates.

Agriculture



Farming & Agriculture can produce some heavy cleaning requirements requiring a semi professional machine to clean equipment.

Commercial



From the local bakery to commercial office buildings, the Raptor range gets the job done powerfully so you can win more jobs and get back to more business.

Municipal



We aim to provide you more versatility to tender and win jobs with cost effective investment into equipment and available options.

## **3V5LO3**<sub>w</sub>

A decisive step into the future of pressure washing technology with a product categorically developed for the semi professional market.

The Raptor dramatically improves and revolutionises the most significant aspects of the petrol driven direct drive pressure washing machine, and the overall experience.

It introduces innovative never seen before bespoke design. The best performance, technology integration and life protection ever in such machinery.

A formed stainless steel covers provide protection from the elements for the life of your investment with centre balanced top lift point, tie down points and telescopic soft grip handle as standard. It looks every bit as powerfully cutting edge as it is.

This is the Raptor.







HERO INNOVATIONS



STAINLESS STEEL **EXOSKELETON** 

#### **PROTECTION & SAFETY**

The industrial formed stainless steel cover design provides enduring weather protection to the entire machine and importantly its critical working components protecting it from steel. harsh outdoor weather elements and onsite overspray.

#### BENEFITS

01 Compact space saving design.

JETWAVE

- 02 Made of heavy duty formed stainless
- 03 New attractive and aesthetic design.
- 04 All critical components are still reachable for maintenance / minor repair operation.

- 05 Longer working life of your investment.
- 06 Increases reliability.
- 07 Mitigates risk of down time.
- 08 Easy removable cover for serviceability and maintenance checks.
- 09 Unit and operator safety maximised.
- 10 Extend maintenance intervals.
- 11 Increased worksite safety.

HERO INNOVATION

## STAINLESS STEEL











#### **COMFORT & COMPACTNESS**

Telescopic soft grip handle is a design feature to improve the users comfort and overall unit compactness. Thanks to its innovative design it will squeeze into more spaces and provide a pleasant user experience.

#### BENEFITS

- 01 Anti-fatigue and increased versatility.
- **02** Better storage in vehicles, yard sheds and small places.
- 03 Purposefully designed.
- 04 Anti-slip EPDM high density grip wrap.
- 05 Soft to touch UV resistance outdoor grip.
- 06 Reduced risk of injury.
- 07 Ergonomic and height adjustable.



#### HERO INNOVATIONS



TROLLEY CONFIGURATION WITH TOP LIFT

#### **ERGONOMIC & BALANCED**

The trolley frame configuration provides ease of use for the operator to move around on-site. It's design ensures it remains well planted at all times, preventing unit run-aways. For transportation the multiple integrated tie down points provide safety and convenience.

#### BENEFITS

- 01 Better maneuverability on-site and around jobs.
- 02 Secure your in vehicle load easily.
- 03 Multiple tie down points for quick access.
- 04 Increased stability.
- 05 Easy balanced tilt trolley design.
- 06 Prevent unit runaways.









#### **ANTI-VIBRATION PROTECTION** SYSTEM<sup>™</sup> (AVPS)

#### **QUIETER & LONGER LIFE**

The AVPS™ (Anti-Vibration Protection System) contributes to a quieter performance. It has a heavy duty steel motor plate to separate vibration frequency created from the power plant via high duro rubber and enforced steel

#### BENEFITS

- 01 Contributes to quieter smooth operation.
- 02 Longer trouble free life.
- 03 Rust resistant zinc anneal galvanised steel motor plate.
- 04 4 x anti-vibration motor plate mounts.
- 05 Protection from overall frame distortion / weld cracking or damage.



Anti-Vibration Plate







**OVERSIZE ANTI-FLAT ALL-TERRAIN** WHEELS

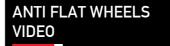
#### PORTABLE & RELIABLE

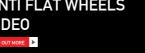
The specifically developed, globally sourced oversize anti-flat all-terrain wheels makes for better reliability when moving your equipment across the job site every time.

#### BENEFITS

- 01 Allows the unit to be mobile on any surface.
- 02 No flat tyres.
- 03 Extra heavy duty locking collar.









#### PERFORMANCE & DURABLE

J5000 Durotech Gun has the highest performance and durability of its category. Ergonomically designed to grant maximum comfort and safety. Its technical features are max performance at 5075 psi /45 lpm/160°C.

#### BENEFITS

#### 01. CERAMIC BALL

For long life due to the high resistance of hard water, chemicals and chlorine exposure.

#### 02. COMFORTABLE LFAHT SYSTEM


(Low Force Activation / Holding Trigger) requires minimum force to hold and activate.

#### 03. SWIVEL

Live anti-kink in built swivel connector for the high pressure hose inlet.

#### 04. PROTECTION

Thermal insulation of the gun for operator protection.



HERO INNOVATIONS



JW **PREMIUM PUMPS** 





The finest quality Italian raw materials are used in the newly developed JW Premium Pump range, it redefines the bench mark of quality. Designed in close cooperation with the IS09001 research & development department of one of the worlds largest plunger pump manufacturers, this pump series is packed with exclusive innovative solutions to improve pump performance, reliability and longer life.

This new premium pump range guarantees the highest levels of reliability on the market even in the harshest of working conditions.

- 1 Overall enhanced efficiency and aesthetic performance pump design.
- 2 Extended/oversized rear crankcase to reduce oil temperatures and to run cooler for longer.
- 3 Nickel treated brass forged manifold for anti-corrosion, and better resistance to
- 4 Magnetic oil drain plug to attract all microscopic material.
- 12 Premium quality bearings, for lower friction to ensure lower operating temperatures.

- 13 Teflon based gasket on rear cover to ensure better sealing at high oil temperature.
- 14 Thick solid ceramic pistons for greater durability to wear & thermal shock.
- 15 Stainless steel high volumetric efficiency inlet & delivery valves for greater cleaning performance





J5000 GUN VIDEO

PROCESS PROCESS



STANDOUT FEATURES STANDOUT FEATURES



industrial HONDA™ GX engine.



Dual M22 screw hose coupling system.



delivers performance and longer life.



/ washable stainless steel inlet water filter.







#### TOP LIFT POINT

the life of your investment

Easy transportation and lifting via the centre balanced top lift point.

#### ANTI-VIBRATION PROTECTION SYSTEM (AVPS)

Exclusive to Jetwave this boasts life expectancy and ensures a longer, quieter unit performance.











Jetwave Safety

System™(JSS) thermal

valve to prevent

overheating in

excessive bypass and over pressurisation





hi-lo nozzle

#### **HEAVY DUTY**

Washable in-line stainless steel gauze water

#### ADJUSTABLE PRESSURE

Adjustable unloader valve for flexible cleaning.

#### SAFETY VALVE

Compliant and set valve to prevent pressure spikes and damage to the pump.

#### OPTIONAL HOSE REEL

NEW High quality heavy duty reel built to last, with in-built drag break and multi-point locking STANDARD EQUIPMENT& MACHINE UPGRADES INCLUDED

OPTIONAL MACHINE UPGRADES



#### J5000 DUROTECH GUN



Ergonomic J5000™ Durotech™ Gun heavy duty spray gun with back part lance and centre quick coupling.

P/N: JW5000

#### LANCE & NOZZLE



Lance with variable spray control complete with nozzle.

P/N: JWA324

#### **DWB HOSE**



15m of 3/8" double wire braided hose with quick coupling.
P/N: JWA017

#### 2 WHEEL TROLLEY KIT



Puncture proof tyres trolley kit for machine mobility.

#### ENGINE HOUR METER



For optimal service tracking.

P/N: TOL8075 (Petrol) P/N: ACD-TACHO

#### **TOP LIFT POINT**



Centre balanced top lift point on machine for ease of transportation.

OPTIONAL ACCESSORIES OPTIONAL ACCESSORIES



#### TURBO HEAD WITH LANCE



Complete turbo head with lance for increased cutting power.

P/N: JWA160

#### **JW3 FOAMING KIT**



JW3 Foaming kit. P/N: JWA221

HOSE REEL VIDEO

#### GIRAFFE™ TELESCOPIC LANCE



Alloy telescopic lance (7m) to reach high places

P/N: DCLTG24A4

#### **ADDITIONAL HOSE**



Extra high pressure hose per metre. P/N: 52001

## HAMMERHEAD FSC VIDEO

#### HAMMERHEAD FSC 21" -ABS PLASTIC



21" Flat surface cleaner for large surface areas.

P/N: JWA-FSC21



#### HAMMERHEAD FSC 21" -STAINLESS STEEL



21" Stainless Steel flat surface cleaner for large surface areas.

P/N: JWA-FSC22



#### HAMMERHEAD FSC 30" -STAINLESS STEEL



30" Stainles Steel Flat surface cleaner for larger surface areas.

P/N: JWA-FSC30



areas.

P/N: 80005

#### **OEM HOSE REEL 30M**



High pressure hose reel with 30m capacity.

P/N: 1060CMPL

#### PRO RAPID HOSE REEL 60M



High pressure hose reel with 60m capacity.

P/N: 1067CMPL



#### PRO RAPID STAINLESS STEEL **HOSE REEL 60M**



High pressure stainless steel hose reel with 60m capacity.

P/N: 1067CMPLSS





SANDBLASTING VIDEO

Use sand to cut different material surfaces, eg stripping paint.

P/N: JWA164

INCREASED VERSATILITY...

#### PRO FOAM KIT



Professional foaming kit for chemical cleaning.

P/N: PROFOAM

#### DRAIN CLEANING HOSE



15m of 1/8" Viperflex thermoplastic water jetting hose with nozzle.

P/N: H0P2X15VF-ASSY

#### DRAIN CLEANING KIT



Professional remote reel with hose & professional nozzle kit.

P/N: JWA-PDCK

#### **VULCAN V1 HOTBOX**

Sludge kit to remove water from

**SLUDGE KIT** 



Portable burner for hot water.

25

P/N: 10199

**RANGE BUILD-UP** 

Orifice / Nozzle

RANGE	BUIL	D-UP	conf

10 11102 20122 01			
		<b>3V'5LO3</b> , NK	SV5LO3
Product Code	p/n	CW3000-11P	CW4000-15PG2
TECHNICAL DATA			
Working Pressure	psi / bar	3000 / 200	4060 / 280
Flow Rate	l/pm	11	15
Cleaning Units (CU)	psi x l/pm	33,000	54,000
Max Water Inlet Temp	°c / °f	60 / 140	60 / 140
INTENDED APPLICATION			
Usage Frequency	hours / type	2 Daily / Intermittent	2 Daily / Intermittent
Class (AS/NZS: 4233)	A/B	A (2,200 BAR/LITRES)	A (4,200 BAR/LITRES)
Category of Dirt / Debris	type	Light	Medium
MOTOR FEATURES			
Engine	type	HONDA™ GX200 (4 stroke, air cooled)	HONDA™ GX390 (4 stroke, air cooled)
Power	hp / cc	6.5 / 200	13 / 390
Fuel Supply	type	Unleaded	Unleaded
Fuel Capacity	litres	3.1	6.1
Low Oil Shutdown	y / n	Υ	Υ
Starting System Standard	type	Recoil / Pull	Recoil / Pull
HYDRAULIC FEATURES			
Pump / Head / Pistons	type	JW®Triplex Plunger / Brass (Nickel Plated) / Ceramic	JW®Triplex Plunger / Brass (Nickel Plated) / Ceramic
Motor Pump Coupling	type	Direct Drive	Direct Drive
Pump Speed	rpm	3400	3400
Unloader Valve	type	Brass: Bolt on Banjo	Brass: Bolt on Banjo
Safety Valve	y / n	Υ	Υ

#### OTHER FEATURES

Electric / Key Start Available	y/n	N	Υ
Adjustable Pressure	y /n	Υ	Υ
Hose Reel Provision	y/n	Y / 1 Position	Y / 1 Position
Frame Structure	fype	Heavy gauge galavnised steel chassis with powder coat finish and stainless steel cover	Heavy gauge galavnised steel chassis and stainless steel cover
Onboard Accessory Storage	y/n	Υ	Υ
Detergent Injector	y / n	Y - Downstream low pressure	Y - Downstream low pressure
WARRANTY(S)			
Engine Warranty*	years	3 Engine CARRENTY	3 Engine WARRANTY
Limited Pump Warranty*	years	2 <b>2</b> NEWS	2 2 1000


#### PACKING DETAILS

#### **DIMENSIONS & WEIGHT**

Approx Weight	kg	52 unit / 60 boxed	75 unit / 81 boxed
Unit Dimensions	mm	700(L) × 600(W) × 920(H)	1110(L) x 700(W) x 860(H)
Boxed Dimensions *Add 120mm to height for pallet	mm	750(L) × 650(W) × 1120(H)	970(L) x 600(W) x 670(H)
Number per Pallet	type: pieces	EURO: 1	EURO: 1
		Width	Woth

The manufacturer reserves the right to modify design features and technical facts without notice; due to our principals of continuous improvement.

 $<sup>\</sup>hbox{$^*$Coverage against defects in material and workmanship (refer to Jetwave's and component partners T\&Cs)}.$ 



@jetwave #performanceunderpressure #ImagineCLEAN





\$\ +61 8 8371 3599 | 
\$\ \infty\$ sales@jetwave.com.au | 
\$\ \emptyset\$ jetwavegroup.com









Distributed by:

For more information on our products, please visit jetwave.com.au