



GENERATING SET GE S-6000 YDM

The images are for reference



POWER RATINGS		
* Stand-By single-phase power (LTP)	5.7 kVA (5.1 kW) / 230V /24.8A	
* PRP single-phase power	5 kVA (4.5 kW)/ 230 V / 21.7A	
* COP single-phase power	/	
Frequency	50 Hz	
Cos φ	0.8	

^{*} Output powers according to ISO 8528-1

FEATURES

- Manual recoil (AA)
- · Low oil pressure automatic engine shut down (AE)
- Sockets: 1x 230V 32A 2P+T CEE
 1x 230V 16A 2P+T CEE
 1x 230V 16A 2P+T Schuko
- · Circuit breaker
- Fuel level gauge
- · Protective frame and partially covered
- · Ready for connection to automatic transfer unit EAS (AE)
- . Meets EC directives for the safety
- AVR version on request
- Electric Starter on request (AE)









DEFINITION

Valid declared powers up to the followings environmental conditions: temperature 25°C, altitude 100 meters above sea level)

LTP power: stand-by power: Maximum available power for use with variable loads for a yearly number of hours limited at 500 h. No overload is admitted.

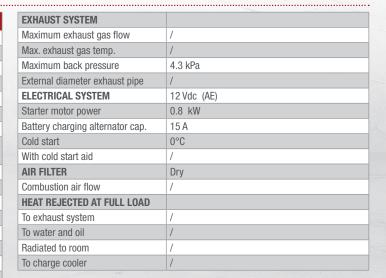
PRP power: continue power with variable loads. Maximum power for use with variable loads for a yearly illimited nubers of hours.

COP power: continuous power with constant load. Maximum power for use with constant loads for a yearly unlimited numbers of hours.

ENGINE 3000 RPM

4 STROKE OHV, NATURAL ASPIRATED	
Model	YANMAR L100N
* Stand-By net power	6.5 kWm (8.8 hp)
* PRP net power	5.7 kWm (7.7 hp)
* COP net power	/
Cylinders / Displacement	1 / 435 cm ³
Bore / Stroke	86 / 75 (mm)
Compression ratio	20:1
BMEP (Brake Mean Effective Pressure : LTP - PRP)	/
Speed governor type	Mechanical
FUEL CONSUMPTION	
110 % (Stand-by power)	1.5 lt./h
100 % to PRP	1.3 lt./h
75 % to PRP	1 lt./h
50 % to PRP	0.8 lt./h
COOLING SYSTEM	Air
Total system cap only engine	/
Fan air flow	/
LUBRICATION SYSTEM	
Total oil system capacity	/
Oil capacity in sump	1.6 lt.
Oil consumption at full load	/

^{*} Output powers according to ISO 3046-1





ALTERNATOR

SYNCHRONOUS, SINGLE-PHASE, SELF-EXCITED, SELF-REGULATED, BRUSHLESS (WITHOUT AVR) SYNCHRONOUS, SINGLE-PHASE, SELF-EXCITED, SELF-REGULATED (WITH AVR)		
WITHOUT AVR	WITH AVR	
6 kVA	7 kVA	
6.6 kVA	7.7 kVA	
230	Vac	
50	Hz	
1		
/	HVR10	
± 5 %	± 2 %	
3	In	
< 15 %	10 %	
	/	
77.5% (230V - Cosp 1)	79 % (230V - Cos φ 1)	
Clas	ss H	
Series - N°4		
EN55011		
< 6 %	< 5 %	
	/	
	WITHOUT AVR 6 kVA 6.6 kVA 230 50 70 70 70 70 70 70 7	

REACTANCES (6 KVA - 230 V) REACTANCES AVR (7 KVA - 230/115 V)	WITHOUT AVR	WITH AVR
Direct axis synchronuos - Xd	,	/
Direct axis transient - X'd		/
Subdirect axis transient - X"d	,	/
Quadrature axis synchronuos - Xq		/
Quadr. axis subtransient - X"q		/
Negative sequence - X2		/
Zero sequence - X0		/
TIME CONSTANTS		
Transient - T'd	,	/
Subtransient - T"d		/
Open circuit - T'do	,	/
Armature - Ta		/
Short-circuit ratio Kcc		/
Grado di Protezione IP	IP	23
Cooling air flow	0.06/ m ³ /sec	0.583/ m³/sec
Coupling Bearing	Direct J60	09b - N°1

GENERAL SPECIFICATIONS

Fuel tank capacity	20 lt.
Running time (75% to PRP)	20 h
Starter battery	12 Vdc -18Ah (AE)
IP protection degree	IP 23

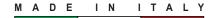
Acoustic power LwA (pressure LpA)	99 dB(A) (74 dB(A) @ 7m)
Performance class (ISO 8528)	G2

CONTROL PANEL

- Start and stop engine key (AE)
- Low oil pressure shutdown light (AE)
- Battery charge warning light fault (AE)
- Local-Remote Start switch (AE)
- EAS plug (AE)
- Digital multifunction meter: Voltmeter Frequencymeter Total Hoursmeter
 Partial Hoursmeter (resettable)
- Fuel gouge
- Fuel valve
- Circuit breaker
- Output sockets: 1x 230V 32A 2P+T CEE
 1x 230V 16A 2P+T CEE
 1x 230V 16A 2P+T Schuko
- Earth terminal (PE)







Generating set pictured may include optional accessories.

E S-6000 YDM

WEIGHT - DIMENSIONS AND ACCESSORIES

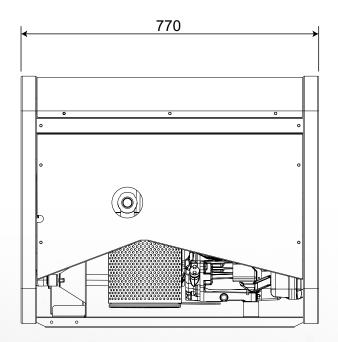
GE 3-0000 1 DI

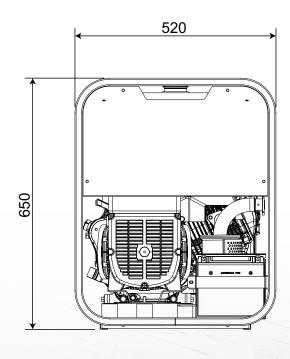


DRY WEIGHT MACHINE:

- 123 Kg (AA)
- 127 Kg (AVR AA)
- 133 Kg (AE)
- 137 Kg (AVR AE)

DIMENSIONS DRAW (mm)







OPTIONS ON REQUEST

- Automatic transfer unit EAS 15 806 (AE)
- Remote control
- Earthing kit
- Moving trolley CM8



VERSIONS ON REQUEST

- AVR version
- Electric starter version



FACTORY INSTALLATION OPTIONS

- ELCB-GFI (Ground Fault Interruptor)
- Isometer

GENERAL INFORMATION

COMPLIANCE GENERATING SETS WITH EC DIRECTIVES AND STANDARDS

2006/42 / EC (Machines Directive)

2014/35 / EU (Low Voltage Directive)

2014/30 / EU (EMC Directive)

2000/14 / EC (Directive Acoustic Emission for machines for use outdoors)

ISO 8528 (Reciprocating internal combustion engine driven alternating current generating sets)



ISO 9001:2008 - Cert. 0192

WARRANTY

All devices are covered by the manufacturer's warranty.

The company reserves the right to change this specification without notice. For further information please contact the sales department.

© MOSA - Viale Europa, 59 - 20090 Cusago (Milano) - Italy -phone +39-0290352.1 - fax + 39-0290390466 E-mail: info@mosa.it Web site: www.mosa.it

