

Distributed by:



HIGH PRESSURE CLEANERS

FALCON[™] 200-17 3000 psi • 17 l/pm







Three Phase

Heavy Duty Usage

The Jetwave[®] Falcon[™] 200-17 is the perfect electric pressure washer for heavy duty usage and applications. Incorporating quality Italian and global components, the Falcon[™] is engineered, assembled and packed with style and advant grade features.



FIELDS OF APPLICATION

Councils Agricultural Heavy Industry Car Yards and Hire Construction Industry Automotive Wash Bays



HERO INNOVATIONS



Control Multifunction Safety Control[™] (MSC) for overall unit protection.



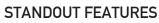
Protection

Formed steel cover to safeguard the heart of your investment.



Featured

Ceramic Tech Gun for operator ease and longer life.





Control[™] (MSC):

- Intelligent proportional switch off
- Micro Leakage Control (MLC)
- Dry running protection
- Nozzle clogged control
- Working hours counter
- Flooding prevention system

Maintenance free low speed, electric motor, air cooled and protected with thermal cut-out.



Professional Italian triplex pump delivers performance and longer life.

Low speed professional pump for increased reliability and longers maintenance intervals.



Oversize anti-flat wheels. Heavy duty oversized

washable inlet water filter.



Professional line accessories with integrated storage for cable, gun and



Dual M22 screw hose coupling system.

lance.




Anti-kink hose swivel.

Quality pressure gauge.





STANDARD EQUIPMENT

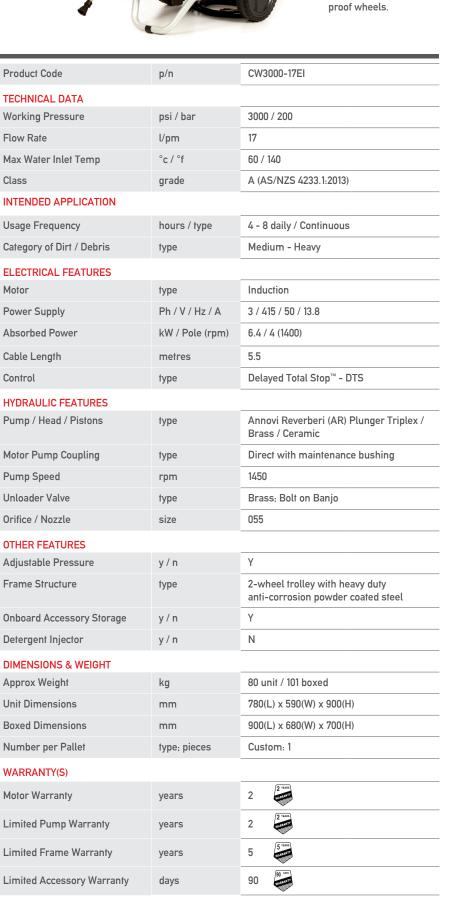


OPTIONAL ACCESSORIES

1. Complete Turbo Head with Lance	p/n	JWA167
2. Additional High Pressure Hose (per metre)	p/n	52001
3. High Pressure Swivel	p/n	26105000
4. 15m Extension Hose	p/n	41071
5. LS3-1 Foaming Lance with Tank	p/n	JWA221
6. High Pressure Hose Reel (cap 30m)	p/n	1060CMPL
7. Hammerhead™ Whirlaway 20" ABS	p/n	DCFSCP20
8. Hammerhead™ Whirlaway 22" Stainless Steel	p/n	DCFSCS22Z
9. Giraffe™ Telescopic Lance	p/n	DCLTG24A4
10. Sandblasting Kit	p/n	JWA164
11. Sludge Kit	p/n	80005
12. Drain Kit	p/n	HOP3X15

The manufacturer reserves the right to modify design features and technical facts without notice; due to our principals of continuous improvement. Ergonomics - Innovative trolley frame designed for durability.

Performance -Dependable Italian industrial triplex pump.



Safety - Formed steel cover for safety and protection.

Portability - Premium

large diameter puncture

*Coverage against defects in material and workmanship (refer to Jetwave's and component partners T&Cs).