

SOLAR PANEL RANGE

Unplug & Power UP



Sphere Twin Cell Solar Technology is the future of solar power generation for the Caravanning and RV Market.


Researched and developed in Australia, Sphere Twin Cell Technology is an innovative solution to the common issue of partial shading that affects caravan and RV solar power applications. Partial shading caused by roof top mounted accessories such as air conditioners, roof vents and satellites can result in severe bottlenecks for conventional solar panels. When even a small section of a traditional panel is covered by shade, a blockage is created that drastically reduces overall output.

Sphere Twin Cell Technology helps reduce the impact of partial shading by allowing a single large solar panel to operate as if it were two smaller panels with isolated circuit paths. This unique parallel design allows each side of the panel to function independently from the other. When one half of a panel is covered by shade, the other will still perform at full capacity. Where partial shading will have already stopped traditional mono-crystalline panels from providing vital power, Sphere Solar Panels with Twin Cell Technology will keep on charging.

Features

- Sphere Twin Cell Solar Technology for improved performance in partial shade.
- Improved cell efficiency enabling 200W from a 180W footprint.
- By-passed diodes to improve reliability and further minimize power drops caused by shade.
- An anodized aluminium frame to withstand rust with pre drilled mounting holes for a versatile range of applications.
- Antireflective, high transparency tempered glass for durability
- IP65 rated junction box provides complete protection against dust and water.

Twin Cell Technology vs Standard Cell Panels



Gerenic 200w solar panel



Clostrical Performance

sphere

W Electrical Performance	
Standard Test Conditions	1000W/M2,1.5AM,25
Peak Power Output (W)	100W
Power Output Tolerance (%)	3%
Maximum Power Voltage (V)	20.9
Maximum Power Current (A)	4.79
Short Circuit Current (A)	4.95
Open Circuit Voltage (V)	24.7
Maximum System Voltage	1000V/DC
Mechanical Performanc	e
Junction Box Type	0.9 m 4mm 2 solar cable fitted with MC 4
Number of Cells	4*18 72pcs
Module Size (mm)	670*780*35*30*1.2
Module Net Weight	6.27kg
Temperature Coefficient	t
Working Temperature	-40 ~ 85°C
Power TK	-0.45%/°C
Open Circuit Voltage T	-0.33%/°C
Short Circuit Current T	0.045%/°C
Test temperature	25±2°C
Guarantee of power out	put
≦10 Years	<u>≥</u> 90%
≦25 Years	<u>≧</u> 80%
Product Code	Silver Frame 500-06278
	Plack Frama 500 06202

Black Frame 500-06282



solar panel

2

Sphere Twin Cell panels feature improved cell efficiency. enabling enhanced performance while occupying a smaller footprint.

This advancement not only optimises power generation but also provides more versatile mounting options for installations in various configurations.

The panels are complemented by by-passed diodes, which enhance reliability and further mitigate power drops caused by shade.



670 x 1012 x 35mm

Sphere 200w Mono Crystalline Solar Panel with Twin Cell Technology

Electrical Performance

Standard Test Conditions	1000W/M2,1.5AM,25	
Peak Power Output (W)	130W	
Power Output Tolerance (%)	3%	
Maximum Power Voltage (V)	20.9	
Maximum Power Current (A)	6.22	
Short Circuit Current (A)	6.56	
Open Circuit Voltage (V)	24.7	
Maximum System Voltage	1000V/DC	
Dechanical Performance		
Junction Box Type	0.9 m 4mm 2 solar cable fitted with MC 4 IP65	
Number of Cells	4*18 72pcs	
Module Size (mm)	670*1012*35*30*1.2	
Module Net Weight	8.15kg	
Temperature Coefficient		
Working Temperature	-40 ~ 85°C	
Power TK	-0.45/°C	
Open Circuit Voltage T	-0.33/°C	
Short Circuit Current T	0.045%/°C	
Test temperature	25±2°C	
Guarantee of power output		
≦10 Years	<u>≧</u> 90%	
<u>≤</u> 25 Years	<u>≥</u> 80%	

Silver Frame 500-06280

Black Frame 500-06284



	Cilver France 500,00050
223 10015	<u>≥</u> 80%
≤10 Years ≤25 Years	≥90% >80%
Guarantee of power out	-
Test temperature	25±2°C
Short Circuit Current T	0.045%/°C
Open Circuit Voltage T	-0.33%/°C
Power TK	-0.45%/°C
Working Temperature	-40 ~ 85°C
Temperature Coefficient	
Module Net Weight	11kg
Module Size (mm)	670*1480*35*30*1.2
Number of Cells	4*18 72pcs
Junction Box Type	$0.9\ m$ 4mm 2 solar cable fitted with MC
Dechanical Performanc	e
Maximum System Voltage	1000V/DC
Open Circuit Voltage (V)	24.1
Short Circuit Current (A)	9.85
Maximum Power Current (A)	9.71
Maximum Power Voltage (V)	20.6
Power Output Tolerance (%)	3%
Peak Power Output (W)	200W
Standard Test Conditions	1000W/M2,1.5AM,25
Electrical Performance	
-	

Product Code

sphere®

Silver Frame 500-06250 Black Frame 500-06270

Product Code

670 x 1480 x 35mm



670 x 1850 x 35mm

High Voltage Mono Crystalline Solar Panel with Twin Cell Technology

C Electrical Performance

Standard Test Conditions	1000W/M2,1.5AM,25
Peak Power Output (W)	250W
Power Output Tolerance (%)	3%
Maximum Power Voltage (V)	20.61
Maximum Power Current (A)	12.13
Short Circuit Current (A)	12.35
Open Circuit Voltage (V)	24.1
Maximum System Voltage	1000V/DC
Mechanical Performance	
Junction Box Type	0.9 m 4mm 2 solar cable fitted with MC 4 IP65
Number of Cells	4*18 72pcs
Module Size (mm)	670*1850*35*30*1.2
Module Net Weight	14kg
JE Temperature Coefficient	
Working Temperature	-40 ~ 85°C
Power TK	-0.45/°C
Open Circuit Voltage T	-0.33/°C
Short Circuit Current T	0.045%/°C
Test temperature	25±2°C
Guarantee of power output	
≤10 Years	<u>≥</u> 90%
<u>≤</u> 25 Years	<u>≥</u> 80%

Silver Frame 500-06252

Black Frame 500-06272




Sphere High Voltage panels allow for the installation of additional panels in each string without exceeding the maximum current rating of the down cable to the system's charge controller, offering more flexibility in system design and a more efficient and cost-effective solution. This allows thinner gauge wire to be used over longer distances without sacrificing power or efficiency resulting in significant cost savings for installation.

Sphere High Voltage panels provide existing RV solar panel systems an easy upgrade path to multi-panel configurations without having to make costly upgrades to wiring. In all cases, Sphere High Voltage panels require an MPPT style solar charger to operate correctly when charging a 12V DC battery bank.

ADVANTAGE OF HIGH VOLTAGE PANELS

Nothing to do with System Voltage - Most Caravans are 12 Volt DC The higher the Amps the thicker the gauge of wire required LOW AMPS = LOWER COST



sphere

sphere

Product Code



Features

- Sphere Twin Cell Solar Technology for improved performance in partial shade
- Saves money on installation costs and provides more installation options
- Allows you to install multiple panels on existing builds without having to upgrade wirina
- Provides a more efficient and costeffective solar power system for all users
- Ensures consistent power output even when there is partial shading

670 x 1480 x 35mm

Sphere 250w **High Voltage** Mono Crystalline Solar Panel with Twin Cell Technology

Electrical Performance

Product Code	Silver Frame 500-06254
≦25 Years	<u>≥</u> 80%
≤10 Years	≥90%
Guarantee of power out	
Test temperature	25±2°C
Short Circuit Current T	0.045%/°C
Open Circuit Voltage T	-0.33/°C
Power TK	-0.45/°C
Working Temperature	-40 ~ 85°C
J Temperature Coefficient	t in the second s
Module Net Weight	11kg
Module Size (mm)	670*1480*35*30*1.2
Number of Cells	4*36 144pcs
Junction Box Type	0.9 m 4mm 2 solar cable fitted with MC 4 IP65
Mechanical Performanc	e
Maximum System Voltage	1000V/DC
Open Circuit Voltage (V)	48.2
Short Circuit Current (A)	4.95
Maximum Power Current (A)	4.86
Maximum Power Voltage (V)	41.2
Power Output Tolerance (%)	3%
Peak Power Output (W)	200W
Standard Test Conditions	1000W/M2,1.5AM,25
A Electrical Performance	

Black Frame 500-06274



Selectrical Performance	
Standard Test Conditions	1000W/M2,1.5AM,25
Peak Power Output (W)	250W
Power Output Tolerance (%)	3%
Maximum Power Voltage (V)	41.2
Maximum Power Current (A)	6.07
Short Circuit Current (A)	6.15
Open Circuit Voltage (V)	48.2
Maximum System Voltage	1000V/DC
Mechanical Performanc	e
Junction Box Type	0.9 m 4mm 2 solar cable fitted with MC
Number of Cells	4*36 144pcs
Module Size (mm)	670*1850*35*30*1.2
Module Net Weight	14kg
Temperature Coefficient	t
Working Temperature	-40 ~ 85°C
Power TK	-0.45/°C
Open Circuit Voltage T	-0.33/°C
Short Circuit Current T	0.045%/°C
Test temperature	25±2°C
Guarantee of power out	put
≦10 Years	<u>≥</u> 90%
≦25 Years	<u>≥</u> 80%
	Silver Frame 500-06256

Product Code

sphere

Silver Frame 500-06256 Black Frame 500-06276

Product Code

670 x 1850 x 35mm



Solar Charge Controller

Sphere 200w Solar Blanket 1900 x 730 x 5mm

Material	A-Grade Monocrystalline
Color	Black
Product Dimension(Opened)	1895x740x3mm
Product Dimension (Closed)	475x370x60mm
Gross Weight	7.7kg
Maximum Power	200w
Open Circuit Voltage (VOC)	22.5V
Open Circuit Voltage (VOC)	12.05A
Voltage at Pmax (VMP)	18.3V
Current at Pmax (IMP)	10.93A
Temperature Range	$-40^{\circ}C(-40^{\circ}F) \sim +85^{\circ}C (185^{\circ}F)$
Warranty	12 Months



Product Code 500-06262

Sphere 300w Solar Blanket 1665 x 1090 x 5mm



Color Product Dimension(Opened) 1665x1090x3mm Product Dimension (Closed) 555x545x50mm Gross Weight 10.36Ka Maximum Power 300w Open Circuit Voltage (VOC) 21.05V Open Circuit Voltage (VOC) 19.67A Voltage at Pmax (VMP) 18.3V Current at Pmax (IMP) 16.39A -40°C(-40°F) ~ +85°C (185°F) Temperature Range 12 Months Warranty

Product Code 500-06264

Sphere MPPT 12V/24V 20A Solar Charge Controller

Sphere PWM Solar Charge Controller



20A

12V/24

<10mA

5V 1A

300g

≥1.5 rated current

-35°C~ +55°C

131x99.5x29.5

99%

Rated Charge Current

MPPT Effciency Max

Working Temperature

Dimension of Controller

Product Code 500-06221

No Load Current

Over Load, Short Circuit

Rated Voltage

Protection

USB Output

sphere

Weight

spher<u>e</u>"

Rated Discharge Current 20A

Max. Solar Input Voltage 50V



Rated Current Max PV Input Max. Solar Energy Input Voltage<55V Max. Voltage at Battery End Product Code 500-06220

Sphere Solar Panel Mounting Bracket Kit



Product Code Silver 500-06232



40A 600W/12V <34V

Sphere MPPT Solar Charge Controller




40A Rated Charge Current Max PV Input 550W/12V System Voltage 12V/24V Auto Max. Solar Input Voltage 100V,90V

Product Code 500-06222

Solar MC4 Connector Plug & Socket Set

The MC4 connector provides a safe, secure and reliable connection between solar panels and other electrical components of the solar system.

Product Code 500-06224



sphere[®] Proudly Distributed in Australia and New Zealand By



